

Investor Presentation

October 2018





Disclaimer IMPORTANT: Please read the following before continuing.

This Presentation has been prepared by Jupiter Mines Limited ACN 105 991 740 (Jupiter or the Company) solely for information purposes. This Presentation has not been approved by any regulatory or supervisory authority. This Presentation comprises the written materials for presentations to sophisticated, professional and institutional investors (Institutional Investors (Institutional Investors (Institutional Investor Presentation, any question and any written or oral material discussed or distributed during any Institutional Investor Presentation. By accession and any written or oral material discussed or distributed during any Institutional Investor Presentation. By accession and any written or oral material docomditions.

This Presentation is based on information available to the Company from sources believed to be reliable. None of the Company or any of their respective parent or subsidiary undertakings or affiliates, or any of their respective directors, officers, employees, advisers or agents (Relevant Persons) makes any representation that the information in this Presentation has been verified.

This Presentation does not constitute an invitation or offer to apply for securities and does not contain any application form for securities. This Presentation does not constitute an advertisement for an offer or proposed offer of securities. It is not intended to induce any person to engage in, or refrain from engaging in, any transaction. This Presentation does not constitute an advertisement for an offer or proposed offer of securities. It is not intended to induce any person to engage in, or refrain from engaging in, any transaction. This Presentation does not constitute an advertisement for an offer or proposed offer of securities.

This Presentation, including the information contained in this disclaimer, is not a prospectus and does not constitute an offer to sell, or the solicitation of an offer to buy, nor shall there be any sale of securities in any state or other jurisdiction in which such offer, solicitation or sale would be unlawful under applicable law, including the United States Securities Act of 1933, as amended (US Securities Act). Securities Act or any US state securities laws and may not be offered or sold in the United States absent registration or an applicable exemption from registration under the US Securities Act or any US state securities laws.

The Company has prepared this Presentation based on information available to it at the time of preparation. None of the Relevant Persons have independently verified the data contained in this Presentation. The information contained in this Presentation does not purport to be comprehensive. No representation or warranty is made as to the fairness, accuracy or completeness of the information, opinions and conclusions contained in this Presentation or any other information provided by the Company.


You cannot assume that the information in this Presentation will be updated at any time subsequent to the date on the cover of this Presentation. The distribution of this Presentation does not constitute a representation by any Relevant Person that the information will be updated at any time after the date of this Presentation. Except to the extent required by law, no Relevant Person undertakes to advise any person of any information coming to their attention relating to the financial condition, status or affairs of the Company or its related bodies corporate.

To the maximum extent permitted by law, the Relevant Persons are not liable for any direct, indirect or consequential loss or damage suffered by any person as a result of relying on this Presentation or otherwise in connection with it.

Statements of past performance: This Presentation includes information regarding the past performance of the Company. Investors should be aware that past performance is not indicative of future performance. Statements of numbers and financial performance: All financial amounts contained in this Presentation are expressed in Australian currency, unless otherwise stated. Any discrepancies between totals and sums of components in tables contained in this Presentation are due to rounding. Reporting of mineral resources and reserves: This Presentation includes mineral resources information prepared by "competent persons" in accordance with the Australiana Code for Reporting of Exploration Results, Mineral Resources and Ore Reserves (JORC Code). Where used in this Presentation, the terms "resource", "reserve", "proven reserves", "inferred resources", and "measured resources" and "measured

Forward-looking statements: This Presentation contains forward-looking statements concerning the Company's business, operations, financial performance and condition as well as the Company's plans, objectives and expectations for its business, operations, financial performance and condition. Any statements contained in this Presentation that are not of historical facts may be deemed to be forward-looking statements by words such as "aim", "anticipate", "assume", "believe", "could", "deemed to be forward-looking statements and idunt "intervent", "appetite", "assume", "believe", "could", "deemed to be forward-looking statements and future trends. These forward-looking statements are not of historical facts may be deemed to be forward-looking statements and wall", "anticipate", "assume", "believe", "could", "deemed to be forward-looking statements. These forward-looking statements are not of indicate in industry in which the Company's business, and their terneds. These forward-looking statements and future trends. These forward-looking statements are not guarantees and major performance or development and involve known and unknown risks, uncertainties and other factors, many of which are beyond the Company's business or the factors or advective these factors carefully in evaluating the forward-looking statements in this Presentation may turn out to be inaccurate. Factors that may cause such differences or make such differences or make such distrements. Unless required by use, the Company dees not lined to to place undue revise any forward-looking statements. Beresteriation and are cautioned not to place undue revise any forward-looking statements to reflect new information or future events or of there events or of there events or of there events or otherwise.

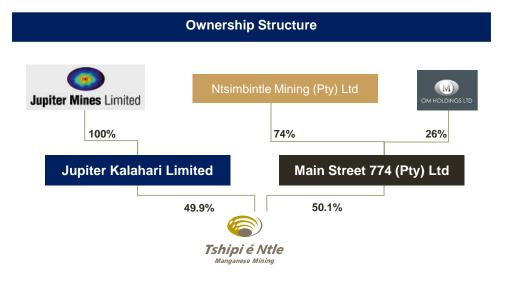
Certain numerical figures included in this Presentation may have been subject to rounding adjustments. Accordingly, numerical figures shown as totals in certain tables may not be an arithmetic aggregation of the figures that preceded them.



Introduction

Capital Structure				
Shares on Issue	#	1,959 million		
Options on Issue	#	Nil		
Current share price	A\$	\$0.31 ¹		
Market Capitalisation	A\$	\$607 million		
Net cash	A\$	\$17 million		
Debt	A\$	Nil		
Enterprise Value	A\$	\$590 million		

Closing price at 12 October 2018. 1.



See Appendices for more information on Ntsimbintle Mining


Overview

- Commenced trading on ASX on 18 April 2018
- Jupiter Mines Limited ("Jupiter") owns a 49.9% beneficial interest in the world class Tshipi Borwa Manganese Mine ("Tshipi") located in the manganese rich Kalahari Manganese Field
- Tshipi is the largest single manganese mine in South Africa and one of the five largest in the world
- Jupiter has rights to market 49.9% of Tshipi production •
- Jupiter runs a "lean and mean" ship
- Debt free
- Board and Management aligned to shareholder returns

Jupiter Mines Shareholders	Shareholding (%)	# of shares (m)
Stichting Pensioenfonds ABP	12.90%	253
AMCI ¹	9.89%	194
Pallinghurst Consolidated (Cayman) Ltd1	7.44%	146
Posco Australia ¹	6.89%	135
Regal Funds Management	5.03%	99
EMG Jupiter L.P ¹	4.36%	85
Pallinghurst EMG African Queen L.P.	1.86%	36
Priyank Thapliyal ²	1.73%	34
Total Shareholding	50.1%	982
Remaining ~2,600 shareholders	49.9%	977
Total Shares on Issue	100.00%	1,959

Escrowed shareholder. Please see April 2018 Prospectus for Escrow Conditions. 1. 2.

21,129,387 Escrowed Shares.



Board & Management

Jupiter Team

Brian Gilbertson

Non Executive Chairman

- In 1997, Gencor Limited restructured its non-precious metals interests as Billiton plc. With Mr Gilbertson as Executive Chairman, Billiton plc raised US\$1.5 billion in an initial public offering on the LSE, taking the company into the FTSE 100. Separately, Mr Gilbertson worked to merge the gold operations of Gencor and Gold Fields of South Africa, creating Gold Fields Limited, a leader in the world gold mining industry. He served as its first Chairman until October 1998. In 2001, Billiton plc merged with BHP Limited to create what is widely regarded as the world's premier resources company, BHP Billiton plc. Mr Gilbertson was appointed its second Chief Executive on 1 July 2002. In late 2003, Mr Gilbertson led mining group Vedanta Resources plc (Vedanta) to the first primary listing of an Indian company on the London Stock Exchange in the second largest IPO of the year (US\$876 million). He served as Chairman of Vedanta until July 2004. He was appointed President of Sibirsko-Uralskaya Aluminium Company (SUAL), the smaller aluminium producer in Russia and led that company into the US\$30 billion merger with RUSAL and the alumina assets of Glencore International A.G., creating the largest aluminium company in the world.
- Mr Gilbertson established Pallinghurst Advisors LLP and Pallinghurst (Cayman) GP L.P. during 2006 and 2007 respectively, to develop opportunities on behalf of a group of natural resource investors, which currently own 86% of Jupiter. Mr Gilbertson is the non-executive chairman of Gemfields Group Limited, a company listed on the Johannesburg Stock Exchange (JSE: GML).

Priyank Thapliyal

Chief Executive Officer

- Priyank joined Sterlite Industries in 2000 and worked alongside Mr Anil Agarwal (owner) to implement the strategies that led to the creation of Vedanta Resources plc, a FTSE 100 company. Vedanta floated on the London Stock Exchange (LSE) in December 2003 and raised USD 870 million in its IPO, in what was the largest mining IPO on the LSE that year, and also the first primary listing of an Indian company on the LSE. The success of the Vedanta IPO was instrumental in other emerging market mining companies seeking LSE listings. Subsequent to the LSE listing, he led Vedanta's first major overseas acquisition via the USD 50 million controlling investment in Konkola Copper Mines (KCM) in Zambia in 2004. At the time of his departure in October 2005 to co-found Pallinghurst Resources LLP (Pallinghurst LLP), the KCM stake was valued at USD 1 billion and Vedanta had a market capitalisation of USD 7.5 billion.
- Priyank has been instrumental in delivering Pallinghurst's steel feed strategy via Jupiter Mines Limited. That has led to the creation of the flagship Tshipi Manganese Mine, from what was a greenfield project, into one of the largest, long-life and low cost assets of strategic importance

Melissa North

Chief Financial Officer

- Ms Melissa North joined Jupiter Mines in May 2012 as Group Financial Controller and was subsequently appointed CFO and Company Secretary on 15 November 2012.
- Prior to joining Jupiter, Ms North held various roles in finance management and business advisory services over almost a decade, including Group Financial Controller positions within the Chime Communications Group (London) and other large media agencies in the United Kingdom. Ms North qualified as a Chartered Accountant in 2004 after extensive work experience at Grant Thornton Perth (now Crowe Horwath).

Paul Murray Sungwon Yoon Andrew Bell Non-Executive Director Non-Executive Director Non-Executive Director

Eze Ch

Ezekiel Lotlhare Chief Executive Officer

Tshipi Team

- Career history: Process Metallurgist for Hotazel Manganese Mine; Plant Manager at Lonmin and Hotazel Manganese Mine; Operations Manager at Tau; joined Tshipi in 2011 as Operations Manager and subsequently General Manager at Tshipi, appointed Chief Executive Officer of Tshipi in October 2016
- Education: Bachelor's of Technology in Chemical Engineering; MBL from University of South Africa



- Career history: Mining and Metals focus at Ernst and Young; Financial Services Focus at Ernst and Young Bermuda; joined Tshipi in 2012; appointed Chief Financial Officer of Tshipi in October 2016
- Education: Bachelor's of Commerce (Hons) from University of Pretoria; Chartered Accountant (2010)

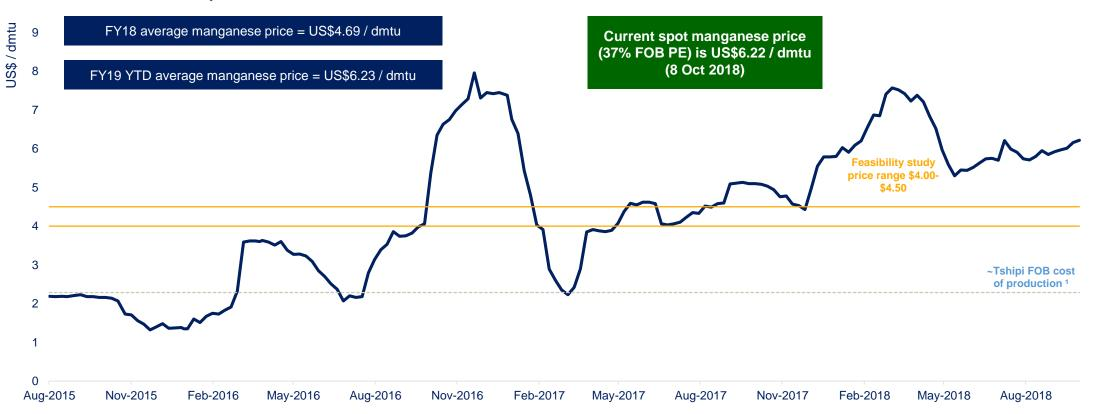
Board & Management directly hold ~35m shares, and predominately escrowed



Manganese Ore Index 37% Mn, FOB Port Elizabeth \$ per dmtu of contained metal

Manganese prices influenced by:

- Market rebalancing
- Chinese dynamics
- Limited life of some major mines



Source: Pricing data sourced from Metal Bulletin

1. Costs include mining, processing, logistics, environmental, indirect costs and royalties (FY19YTD R29.38, ZAR:USD 12.86)



Exceptional Operating and Financial Performance at Tshipi

100% TSHIPI (Note: Jupiter 49.9%)		FY18	FY19 (to August 2018) ¹	LTM August 2018 ²	H1 2019 annualised⁰
Manganese ore sales	Million tonnes	3.34	1.88	3.85	3.76
Revenue	USDm ³	561	414	753	827
EBITDA	USDm ³	237	205	357	410
Net Profit / (Loss) After Tax	USDm ³	145	162	255	325
37% manganese price (average FOB PE)	US\$/dmtu	4.69	6.23 ⁴	5.83	6.23
Cash costs (FOB) ⁵	US\$/dmtu ³	1.96	2.28	2.16	2.28

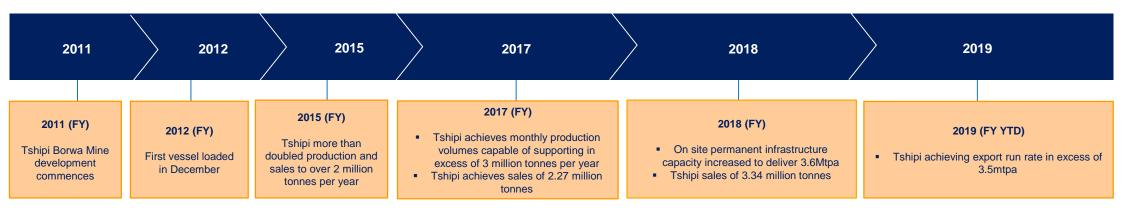
- 1. For the financial year starting 1 March 2018 to 31 August 2018 (final auditor reviewed numbers from half year management accounts subject to approval of audit committee; NPAT reduced by ZAR240 million from interim unaudited results presented in August 2018 quarterly report released on 27 September 2018. Difference relates to reversal of deferred taxes)
- 2. Last twelve months to 31 August 2018. Calculated by adding H2 2018 actuals plus H1 2019 actuals
- 3. ZAR:USD average exchange rates FY18: 13.08, FY19YTD: 12.86, LTM August 2018: 12.95, H1 2019 annualised: 12.86
- 4. Current spot manganese ore price 37% FOB Port Elizabeth US\$6.22 / dmtu
- 5. Costs include mining, processing, logistics, environmental, indirect costs and royalties (ZAR:USD 14.26, FY18 R25.58 ZAR:USD 13.08, FY19YTD R29.38, ZAR:USD 12.86, LTM August 2018 R27.94, ZAR:USD 13.12)
- 6. H1 2019 annualised figures are calculated by taking H1 2019 actuals and multiplying by 2



History of Delivering Cash Returns to Jupiter Shareholders

- Management delivered a full operating Tshipi mine at a cost of A\$100m to Jupiter shareholders
- Tshipi is operating on a debt free basis with strong cash generation capabilities
- Inaugural distribution to Jupiter shareholders of A\$71m for FY2017
 - -11.7% yield
- Further distribution to Jupiter shareholders of A\$82 million for FY2018
 - -13.7% yield
- Jupiter distributed A\$98 million H1 2019 dividend on 10 October 2018
 - 16.1% H1 2019 yield





Tshipi

1

13373777

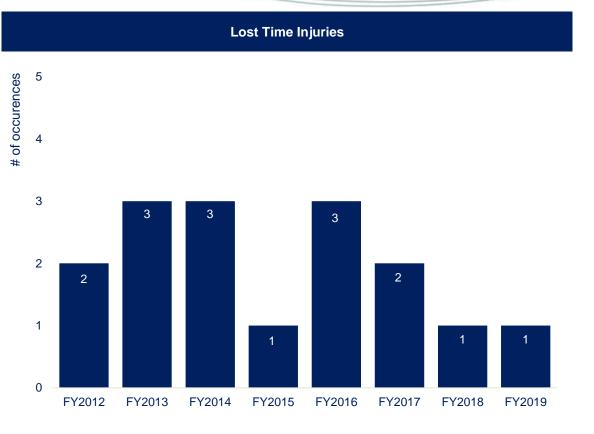
the mail

125



Safety – Tshipi's Top Priority

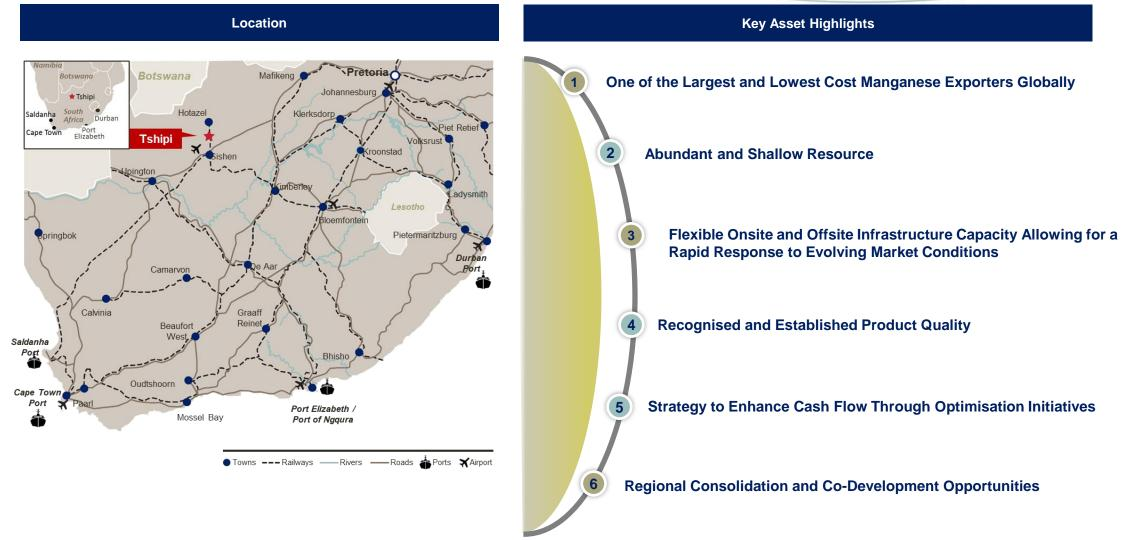
- Proud track record of safety
- No fatalities since Tshipi's inception
- One section 54 stoppage since inception that was lifted after one day
 - proactive engagement with the Department of Mineral Resources
 - currently considering further improvements to its processes and operations
- Comprehensive framework to mitigate risks:
 - risk assessments
 - stop and fix unsafe work
 - -near miss reporting



The safety of the employees and contractors at Tshipi is paramount




Tshipi at a Glance





Jupiter's Marketing Business

- Jupiter Mines S.A. is responsible for the marketing of the Jupiter portion of Tshipi production
- Jupiter earns a 3% marketing fee commission calculated off free-on-board revenue and is considered a strong and stable revenue stream by Jupiter
 - For FY18 it sold 1.7Mt, earning marketing fee income of ZAR101 million (A\$10 million)
 - For H1 2019 it sold 0.9Mt, earning a marketing fee income of ZAR63 million (A\$6.5 million)

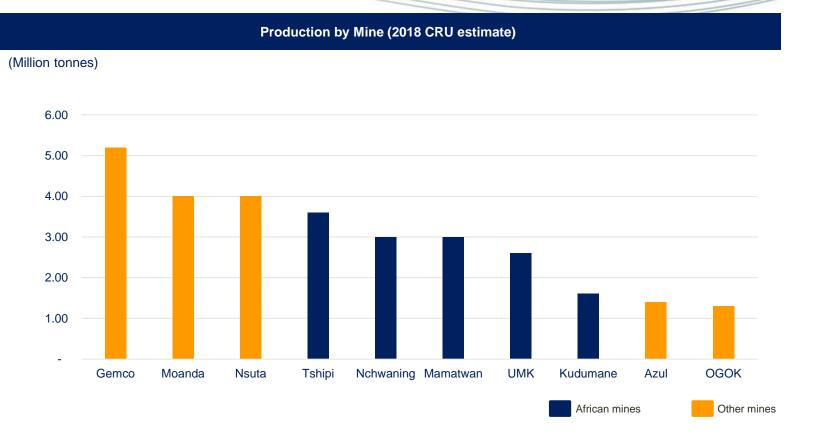


Jupiter's manganese marketing business is considered a strong and stable revenue stream



One of The Largest and Lowest Cost Manganese Exporters Globally

- Large-scale production of c.3.3 million tonnes per year from established operations
- Open-pit, shallow mine with an integrated processing plant allowing Tshipi to deliver strong cash margins "throughout the cycle"
- Scope for further production expansion and cost optimisation through organic initiatives, pointing to incremental c.R 204 - 277m of cost savings per year
 - this is expected to generate approximately \$0.14/dmtu -\$0.19/dmtu (or R1.84/dmtu to R2.44/dmtu) in annual cost savings



FY2018 Tshipi FOB cost of production ~US\$1.96 per dmtu ¹

FY19YTD Tshipi FOB cost of production ~US\$2.28 per dmtu¹

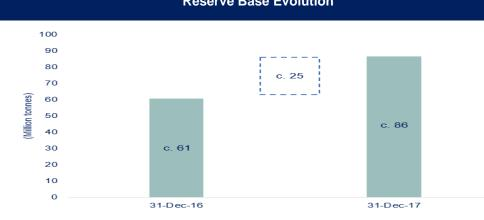


2

Abundant and Shallow Resource/Reserve

- Large-scale, c.460 million tonne, resource base as of 31 December 2017 located in the well-established Kalahari Manganese Field
- Track record of resource growth and resource to reserve conversion
- Shallow open-cast mine with a homogenous ore body allowing for simple drill-and-blast and load-and-haul mining
- See Appendices for further details on JORC Resource and JORC Reserve positions

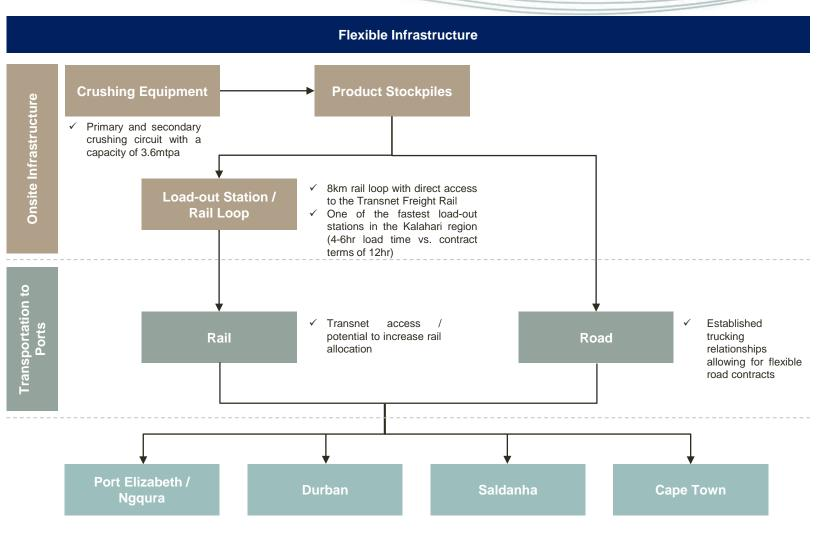






Flexible Onsite and Offsite Infrastructure Capacity Allowing for a Rapid Response to Evolving Market Conditions

- Flexible production base and logistics allow for efficient ramp-up of production and exports depending on market conditions
- Vertical integration with captive power generation operating independently of the national grid
- Flexibility of existing mining, processing and road transportation contracts
- Established and efficient export infrastructure, including an 8km private rail siding loop, and one of the fastest load-out stations in the Kalahari region with direct access to the Transnet rail link
- A history of utilising 7 terminals across 4 ports in South Africa





3b

Access to

Transnet

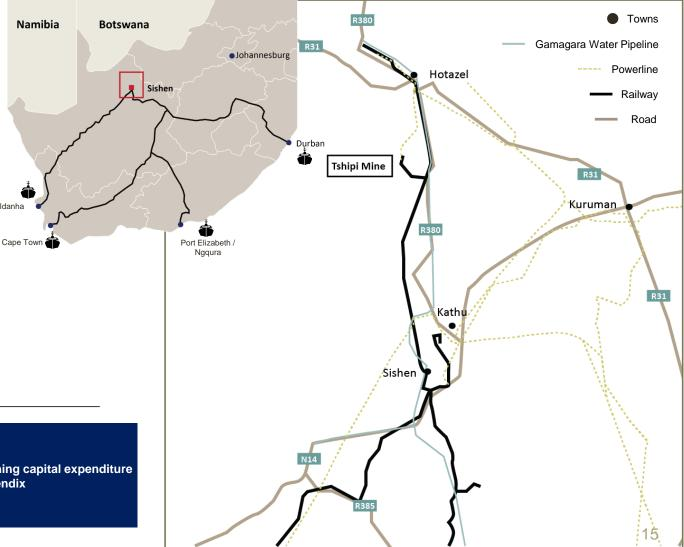
Road

Transport

Flexible Onsite and Offsite Infrastructure Capacity Allowing for a Rapid Response to Evolving Market Conditions

Saldanha

- Tshipi has negotiated a 5-year rail contract with Transnet
 - the allocated tonnage is 2.1 mtpa effective February 2018 with expiry date of 2023
- Tshipi has a track record of exceeding its allocated tonnage
 - in FY 2017 Tshipi transported 2.29 million tonnes via Transnet, out of a total of 2.33 million tonnes produced
 - in FY 2018 Tshipi transported 2.31 million tonnes via Transnet, out of a total of 3.64 million tonnes produced



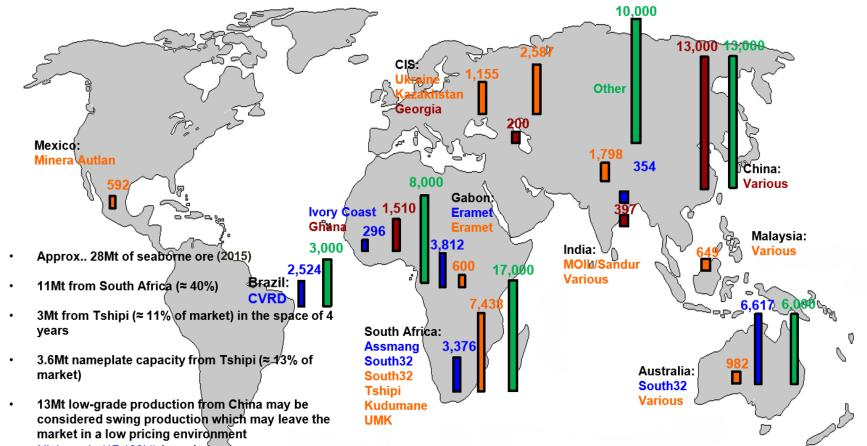
- Any manganese ore produced in excess of rail volumes is transported by road
- Road haul transport agreements are negotiated on an ad-hoc basis

Tshipi has minimal ongoing Capex requirements and limited sustaining capital expenditure expected in the short to medium-term - see Appendix



Recognised and Established Product Quality

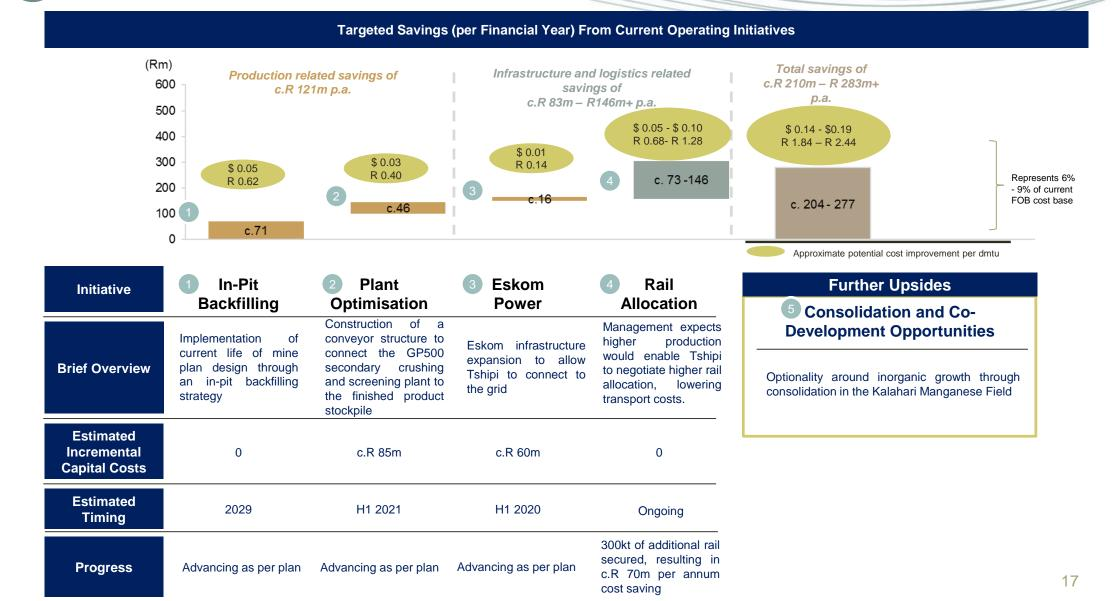
- Branded products with a well-established customer base
- Rigorous product testing throughout the logistics chain
- Range of Tshipi's products includes:
 - high grade lumpy, contractual grade 36.5% Mn content
 - high grade fines, contractual grade 35.5% Mn content



- High grade (17,123kt) (2015)
- □ Mid grade (16,401kt) (2015)
- Low grade (15,169kt) (2015)
- □ 2017 (57,000kt)



5 Strategy to Enhance Cash Flow Through Optimisation Initiatives

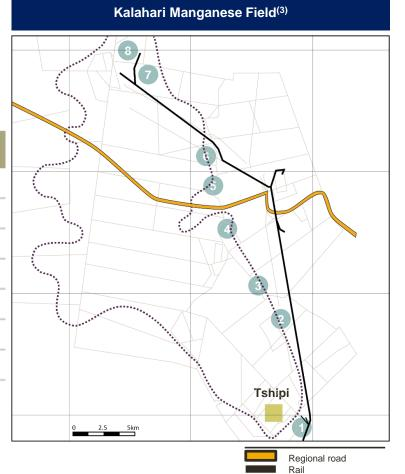




6 Regional Consolidation and Co-Development Opportunities

- The Kalahari Manganese Field is a premium manganese basin where a number of manganese mines are currently operating
- Given the close proximity of various active sites, potential opportunities exist for consolidation

	Mine	Major Shareholder	CY 2017E Production (Mt)	Method
1	Mamatwan	Samancor	2,7	oc
2	UMK	Renova / Majestic Silver	2,0	oc
3	Perth	Sebilo Resources	n.a.	n.a.
4	Kudumane	Kudumane Res. / Asia Minerals	1,5	ос
5	Kalagadi	Kalagadi Manganese	0,0	UG
6	Gloria	Assmang	0,7	UG
7	Nchwaning	Assmang	2,9	UG
8	Wessels	Samancor	0,9	UG
			UG: Undergrou OC: Opencast	nd



18

Manganese outcrop Tenement boundaries



The Investment Proposition

- Crude steel and evolving battery material exposure on the ASX
- Long life, low cost, debt free asset and company
- Strong cash generation capabilities throughout the cycle
- Operating strategy focused on cost cutting and opportunistic sales expansion
- Primary focus on cash return to shareholders
 - A\$153 million paid out to shareholders over FY2017 and FY 2018
 - A\$98 million H1 2019 dividend paid to shareholders on 10 October 2018, equating to A\$0.05 per share
- Growth strategy focused on increasing underlying stake in Tshipi and regional consolidation

Key Investment Statistics & Performance Ratios ¹						
Metric		Jupiter				
Current share price	A\$			\$0.31		
Options on Issue	#			Nil		
Shares on Issue	#			1,959		
Market Capitalisation	A\$			\$607 million		
Attributable Cash	A\$			\$17 million		
Debt	A\$		Nil			
Enterprise Value	A\$	\$590 million				
FY2018 EBITDA 1	A\$		\$153 million			
FY2018 Net Profit After Tax ¹	A\$	\$94 million				
LTM Aug 2018 EBITDA 1	A\$	\$234 million ²				
LTM Aug 2018 Net Profit After Tax ¹	A\$	\$167 million ²				
		Jupiter Peer Group ⁴				
		FY2018 LTM Aug 2018 ² H1 2019 annualised ³ Mid Cap Small Cap			Small Cap	
P/E ratio	x	6.473.632.8823.8510.87			10.87	
EV/EBITDA	х	3.85 2.52 2.21 7.90 9.45			9.45	
Dividend Yield	%	13.7% 24.7% 32.3% 1.69% 0.53%				

- 1. Jupiter's EBITDA and Earnings represent its share of Tshipi's EBITDA and Earnings respectively.
- 2. Last twelve months to 31 August 2018. Calculated by adding H2 2018 actuals plus H1 2019 actuals.
- 3. H1 2019 annualised figures are calculated by taking H1 2019 actuals and multiplying by 2.
- 4. Source: Bloomberg. ASX listed peer group. Mid Cap ~ A\$1 5 bn. Small Cap < A\$1 bn. Figures presented are trailing.

Appendices



Overview of the Manganese Market

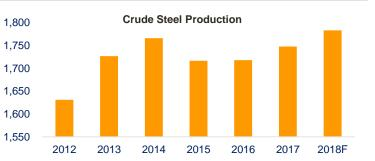
Key Considerations

Supply	 The global manganese market is rebalancing towards equilibrium after recent production cuts Globally, around 12 million tonnes of ore capacity cuts were announced between 2014 and 2016 Access to reliable export infrastructure is an important factor in the seaborne trade South Africa is one of the leading manganese suppliers to the seaborne market and accounts for over 35% of global production excluding China
Demand	 Manganese is a critical and irreplaceable element in carbon steel production and is mainly used as an alloying agent that increases both the strength and flexibility of steel The steel industry is poised for moderate growth, providing a steady source of demand for manganese Other applications of manganese include aluminium alloys, clean energy (batteries) and chemicals (e.g. fertilizers, animal feed, pigments)
Key Future Catalysts	 Clean energy applications and use in batteries for electric vehicles are seen as a significant driver for future manganese consumption — Growing use of nickel-metal hydride and lithium-ion batteries, as well as the introduction of the lithiated manganese dioxide battery, are expected to be important drivers of manganese demand Continued supply-side discipline following recent production curtailments

Global manganese production and consumption '000 t contained MN

Illustration







Additional applications: battery technologies for electric vehicles



Onsite Transportation Snapshot

	Commentary	Illustration
Rail Loop	 Tshipi constructed an 8km rail loop connecting the Transnet Freight Rail (TFR) regional railway to the mine's siding and rapid load terminal (RLT) The rail loop is designed to handle two 208 wagon trains and withstand the weight of 80 tonne filled wagons 	
	The loop is fully electrified but is only switched on when loading is in progress	
	 Tshipi's RLT consists of an overhead silo with a capacity of 600 tonnes and a flask calibrated to fill a single 63 tonne wagon Despite full automation, the RLT is operated manually to ensure careful and balanced loading of the wagons 	TRAIN LOADING OPERATIONS WARNING You are now entering a Noise and Respirate and a Noise and
Rapid Load Terminal	 Tshipi rents a locomotive to shunt the wagons during loading at a speed of 0.4km/hr The RLT is able to fill a complete train within 4-6 hours, compared 	Respiratory Zane TRAN LOLADIE ALTRITY >85 flB
	to the 12 hours in standard Transnet contract terms	Plast ing Protection Protection Devices ing the Vect. Res.


With a RLT nameplate capacity of 5.0 mtpa, Tshipi's flexible and scalable logistics operations allow it to swiftly adapt production quantities to market conditions



Optionality Around Key Export Ports

	Overview	Distance
1 Port Elizabeth	 Transnet-operated port with 3 terminals Africa's largest exporter of manganese, housing a manganese bulk handling facility which was recently upgraded to enhance capacity Located beside South Africa's newest port – Ngqura 	c.1,000km
2 Saldanha	 Transnet-operated port Africa's largest exporter of iron ore Handles bulk and break bulk cargo 	c.900km
3 Durban	 Transnet-operated port with 2 existing terminals Increasing importance in manganese industry Transnet are presently improving the rail service to Durban by granting manganese ore priority status and running longer, more efficient trains 	c.1,200km
4 Cape Town	 Transnet-operated port Houses a Multipurpose Terminal (MPT) which trades commodities with longer shelf lives 	c.1,100km

Tshipi was the first manganese producer to ship 7 vessels in a single month (November 2016)



Reserves and Resources Statement

- JORC Resources & Reserves (31 Dec 2017) stated adjacent are on a 100% Tshipi basis
- Tshipi has completed an extensive drilling program throughout FY 2016 (and in FY17 & FY18) in order to:
 - declare significant new areas of resource;
 - Upgrade the size of the reserve to 86 million tonnes; and
 - upgrade 88 million tonnes of resource to the measured category
- Maturity of the inferred resource through exploration drilling is expected to increase the estimated reserve which should extend life of mine

JORC Reserves (31 Dec 2017)	Tonnes (Mt)	Grade (% Mn)
Proved	48	36.3
Probable	39	36.4
Total	86	36.3

JORC Resources (31 Dec 2017)	Tonnes (Mt)	Grade (% Mn)
Measured	103	34.1
Indicated	120	33.5
Inferred	237	32.5
Total	460	33.1

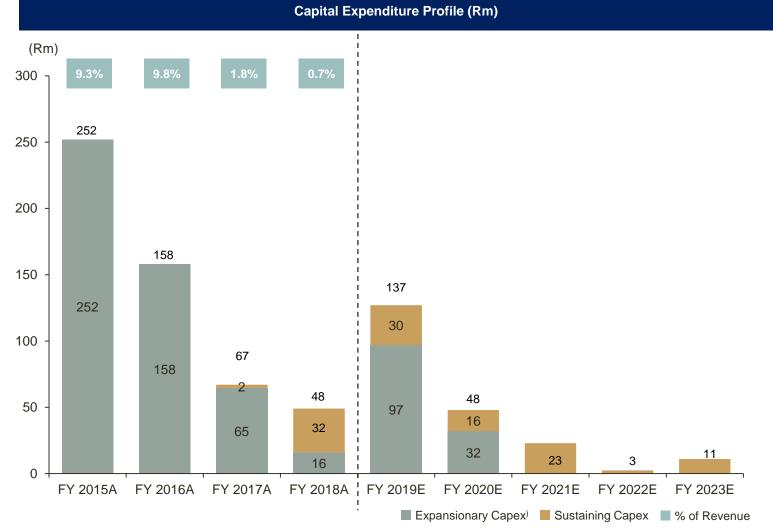
Competent Persons Statement: The information contained in this Investor Presentation in relation to Mineral Resources or Ore Reserves was first presented in the Competent Persons Report within the Jupiter Mines Prospectus, released to ASX on 16 April 2018. The Report contains full estimates and the required statements and consents in accordance with JORC 2012 and ASX listing rules.

Jupiter Mines confirms that it is not aware of any new information or data that materially affects the information included in the original market announcement of 16 April 2018 and, in the case of estimates of Mineral Resources or Ore Reserves, that all material assumptions and technical parameters underpinning the estimates in the announcement continue to apply and have not materially changed.



Tshipi's Minimal Ongoing Capex Requirements


- Historical capital expenditure reflects plant construction
- Estimated total capex of R274m over FY19 – FY30 comprises:
 - R145m sustaining
 - R129m: expansionary
- Limited sustaining capital expenditure expected in the short to medium-term





Strong BEE Partner – Great Relationship

- Main Street 774 (Pty) Ltd (Main Street), is a broad-based black economic empowerment (B-BBEE) special purpose vehicle, with its major shareholder being Ntsimbintle Mining (Pty) Ltd (Ntsimbintle).
- Ntsimbintle, a B-BBEE company, was formed in 2003 to pursue exploration and mining opportunities emerging in the South African manganese sector and was awarded prospecting rights over portions of the Mamatwan permit in which the Tshipi Project is located.
- In 2006, Ntsimbintle commenced prospecting on the Mamatwan permit and in 2007, Ntsimbintle formed a joint venture with the Pallinghurst Co-Investors, pursuant to which, the Pallinghurst Co-Investors acquired a 49.9% interest in Tshipi é Ntle.
- In 2010, Ntsimbintle concluded an agreement with OM Holdings Ltd (OM Holdings), which resulted in OM Holdings acquiring a direct 26% shareholding in Main Street (with a 74% shareholding retained by Ntsimbintle), which in turn owns 50.1% of Tshipi é Ntle.
- Ntsimbintle has a beneficial interest of over 37% in Tshipi which is well above the current minimum BEE ownership target of 26% 1
- Ntsimbintle was a contributing partner (not free carried) and has always been a strong and reliable partner since inception – the relationship with Jupiter is strong



^{1.} The Broad Based Socio-Economic Empowerment Charter for the Mining and Minerals Industry, 2018 (the "2018 Mining Charter") was published on 27 September 2018. Tshipi complies with the required ownership percentage of 26% for existing mining rights.